
10. Hard Landscape

LANDSCAPE AND OPEN SPACE HARD LANDSCAPE CHARACTER

CHESTERTON SQUARE:



Corten steel



Warm tones 'mosaic' and a strong paving band



Self binding gravel under trees


STATION ROW:



Chunky conservation kerbs



Granite setts, both flamed and tumbled



Cycle path: Pinkish variation on Chesterton Square


CHESTERTON GARDENS:



Buff concrete paving in random 'half and whole' mix




Raised concrete seating kerbs



Rough timber & 'found' objects

WILD PARK:



Breedon gravel path with informal edge



Boardwalk over OMH



Fallen logs and planks

LANDSCAPE AND OPEN SPACE HARD LANDSCAPE CHARACTER

CHESTERTON SQUARE PAVING BAND DETAIL:

BESPOKE CUT GRANITE BAND CUTS THROUGH A 'MOSAIC' OF SUBTLY DIFFERENT WARM TONED CONCRETE PAVING BLOCKS





CHESTERTON GARDEN PAVING DETAIL:

BUFF AND GREY PAVING BLOCKS ALTERNATE IN WIDE AND NARROW IN RANDOM PATTERN. VARIATIONS ON THIS THEME AT SEATING AREAS AND COURTYARDS.





LANDSCAPE AND OPEN SPACE HARD LANDSCAPE (WEST)





(Refer to 630_01 (MP) Soft Landscape Planting Strategy

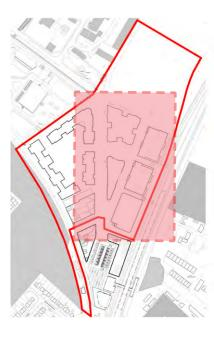
LANDSCAPE AND OPEN SPACE

HARD LANDSCAPE (EAST) KeY Site boundary Tarmac to road All adopted roads to CCC standards. Granite setts to loading bay and basement entry CED granite, colour: silver-grey; 100x100x80, laid staggered bond. Tumbled Granite setts to pedestrian crossing points CED granite, pink-grey, 100x100x100, laid staggered bond. Flamed finish. Existing charcoal block paving to be retained, or reinstated following construction where required. 200x100 Block paving to raised tables, to match Station Square 200x100x8omm(LxWxD), laid in herringbone. To CCC standards Block paving to ramp, to match Station Square 200x100x80mm(LxWxD), laid in stretcher bond perpendicular to traffic direction. To CCC standards. Block paving to parking spaces Charcon Stonemaster; colour Amber Buff. 200x100x80 (LxWxD), Block paving to Cycle path Marshall Modal; colour Oatmeal. 200x100x80 (LxWxD), laid stretcher bond in direction of travel Block paving to pedestrian pavement Marshalls Modal; colour Oatmeal Granite, 600x300x80 (LxWxD), laid stretcher bond 'Mosaic' mix slab paving to Chesterton Square /Station Row/Piazza Marshall Modal; colour mix of 60% Light Cream Granite, 30% Oatmeal Granite and 10% Indian Granite. 600x300x80 and 400x300x80 (LxWxD), laid random stretcher bond as shown on plan. Water feature to Chesterton Square 'Sky mirror' and water jets embedded in delineated paving. To specialist's design and Stone paving band to Chesterton Square Granite paving band; colour: pink/warm grey; 300 to 600 width, cut to pattern. Refer to drawing 630_01 (CD) 007 Chesterton Square paving detail SuperCEDEC self-binding aggregate to Chesterton Square tree grid SuperCEDEC selfbinding rolled gravel surface. Colour silver, contained by Everedge steel 'Mosaic' mix block paving to Station Row cycle path Marshall Modal; colour mix of 50% Blush, 25% Indian Granite and 25% Light Cream Granite. 200x100x80 (LxWxD), laid stretcher bond in direction of travel 'Mosaic' mix block paving to transitional end of cycle lane Marshall Modal; colour mix transition from cycle lane colours to Piazza colours. 'Gravel safe' loose surfacing to contained play areas Ventilation grille $Impact absorbing rounded \ gravel \ product supplied \ by \ CEDEC,$ Refer to architect's details and specifications conformin to BS-EN 1176 and BS-EN 1177 Soft landscape planting

Trail-Gravel/Breedon gravel

Decking, FSC hardwood





(Refer to Soft Landscape drawings)