

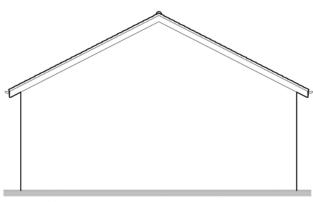






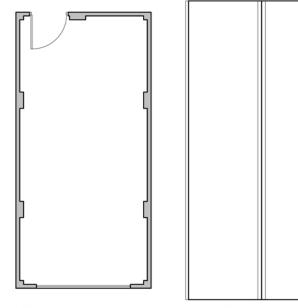
FRONT ELEVATION

REAR ELEVATION





## SINGLE GARAGE (FRONT TO BACK)






ROOF PLAN



FRONT ELEVATION

REAR ELEVATION



SIDE ELEVATION

## SINGLE GARAGE (SIDE TO SIDE)

The scaling of this drawing cannot be assured				
Revision		Date	Drn	Ckd
-	Planning application submission	30.08.19	EM	CB
P1	Revisions undertaken to LPA	28.02.20	ROR	ST
	consultation responses and			
	feedback			

REFER TO SITE LAYOUT MATERIAL PLAN A-P10-017 FOR INDIVIDUAL PLOT MATERIALS

NOTE: Garage depths differ on site. Please refer to site layout, plots with cycle stores have a 6m depth garage, all other garages are 7m in depth

6x3.3m Internally 7x3.3m Internally To comply with SCDC parking

## PLANNING

Project

LAND AT TEVERSHAM ROAD FULBOURN

Drawing Title SINGLE GARAGES **PLANS & ELEVATIONS** 

Date 04.09.19

Project No

28815

Scale 1:100 Drawing No

28815-P11-130

WL

Drawn by Check by ST

> Revision Ρ1



Planning • Master Planning & Urban Design • Architecture • Landscape Planning & Design • Environmental Planning • Graphic Communication • Public Engagement • Development Economics

bartonwillmore.co.uk



Offices at Birmingham Bristol Cambridge Cardiff Ebbsfleet Edinburgh Glasgow Leeds London Manchester Newcastle Reading Southampton